

Positive Notifications

now

Alyssa Khor

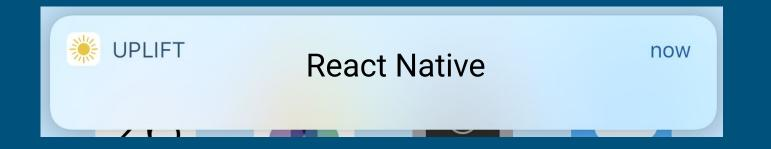


Definition: Create a mobile app that offers uplifting and positive words and inspirational sayings.


now

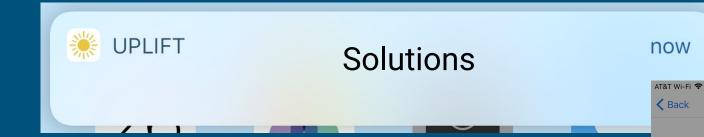
Requirements:

- 1. Primary feature that fills in the blank: YOU ARE _____ with uplifting, positive words, phrases, quotes, or maybe photos.
- 2. Offer different themes or backgrounds, fonts, borders...
- 3. Set up times to get notifications or make it random.
- 4. Design a browse feature for the dictionaries or have it select items randomly.
- 5. Needs the ability to select/unselect from existing lists of inspirations. Make it very easy to insert new quotes and words of inspirations.
- 6. Share quotes and inspirations with friends or save as screenshot.



- Mobile application framework
- Created by Facebook
- Cross-Platform
- XCode/Sublime

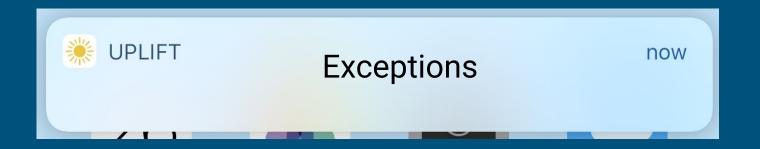




- Mini Projects
 - Get Notifications to work
 - Navigations
- Apple Developer Account
 - (Thank you, Derek Harrington)
- Layouts
- MySQL Database

Choose your notification time in seconds. "Uplift" Would Like to Send You Notifications Notifications may include alerts, sounds, and icon badges. These can be configured in Settings.			
	Don't Allow	Allow	
	Add ⁻	Time	

9:40 AM



- Browse feature for dictionaries
- Screenshot image of quote
- Allow notifications to send on specific day

Challenges:

- React Native...
- Layouts...
- Wifi...



manosim commented on Sep 22, 2017 • edited -

Contributor

I've got the same issue as well. Exactly the same code, **same iPhone and MacBook** do work fine **at work** but I am getting the above issue when I am **at home**. Note that everything was working fine last night at home.

So I guess there's probably something wrong with my router? Also last night I updated the Command Line Tools (just in case it helps).

Updates Installed in the Last 30 Days

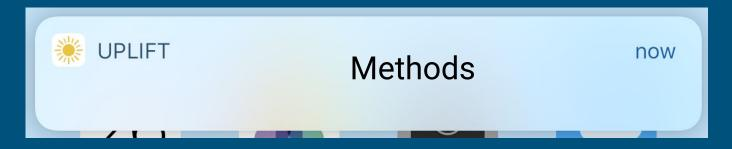


The Command Line Tools enable UNIX-style development via Terminal by installing command line developer tools, as well as macOS SDK frameworks and headers. Many useful tools are included, such as the Apple LLVM compiler, linker, and Make. If you use Xcode, these tools are also embedded within the Xcode IDE.

Update: I can confirm that if I use my phone's Personal Hotspot (WiFi) everything work fine. So it is definitely my modem/router that is causing the issue - weird since I did not change anything since last night.

Update 2: After lots of investigation (I still haven't solved this issue), the Android version works fine. It is only iOS that has this problem (the simulator works fine - the problem is with the device). I've also tried with another MacBook (fresh installation of Mac OS) and latest XCode etc. I can also confirm that the same thing is happening with a fresh RN project! So still looking... Any ideas, more than welcome!

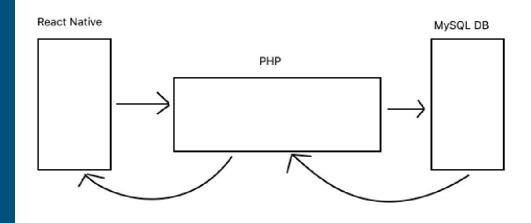




- CRUD Method
 - Create, Read, Update, Delete
- Capabilities on XCode
- Mini Projects

Design:

• Tab Navigation



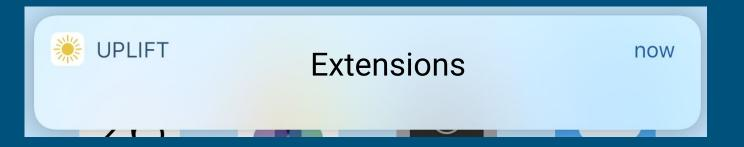


Demonstration

now



- React Native
- Github
- Medium
- Stack Overflow
- Classmates
- Internship
- Dr. Pankratz and Dr. Mcvey (Soon to be Dr. Pankratz!!)



- Browse feature
- Link to Fitbit and/or Apple Watch
- Build for both Android and IOS (If using React Native)
- Less hardcoding... more dynamic features

Advice to underclassmen: *STICK WITH IT. IT GETS BETTER.*



Questions?

now